

THE HONGKONG AND SHANGHAI HOTELS, LIMITED 1H 2018



DISCLAIMER

This presentation ("Presentation") is made available by The Hongkong and Shanghai Hotels, Limited ("HSH") for general purposes only. Nothing contained in this Presentation is intended to constitute a public offer under any legislation or an invitation or inducement to engage in any investment activity. No liability will be accepted for any loss or damage howsoever arising from or in reliance upon the contents of this Presentation. HSH makes no recommendation to buy, sell or otherwise deal in shares of HSH or in any other securities or investments whatsoever and you should neither rely nor act upon, directly or indirectly, any information contained in the Presentation as investment advice in respect of any such investment activity. Any person at any time considering in engaging in investment activity should seek appropriate professional, financial or other advice and not rely on the information contained in the Presentation.

1H 2018 REVIEW



1H 2018 HIGHLIGHTS

- Positive set of financial results for first half of 2018
- Strong performance achieved by The Peninsula Hong Kong and The Peninsula Bangkok with both hotels achieving double-digit growth in RevPAR
- Newly renovated hotel rooms in The Peninsula Beijing reported growth in RevPAR and occupancy
- Continued development of new hotel projects in London, Istanbul and Yangon, as well as the expansion of the Peak Tram
- Optimistic for the overall outlook for the luxury travel and tourism sector for the remainder of 2018



FINANCIAL HIGHLIGHTS



FINANCIAL HIGHLIGHTS FOR 1H 2018

HK\$ MILLION	2018	2017	VARIANCE
REVENUE	2,850	2,596	10%
EBITDA	664	561	18%
EBITDA MARGIN	23%	22%	1pp
NON-OPERATING ITEMS	391	359	9%
PROFIT ATTRIBUTABLE TO SHAREHOLDERS	644	519	24%
EPS (HK CENTS)	41	33	24%
UNDERLYING PROFIT	255	181	41%
TOTAL DIVIDEND PER SHARE (HK CENTS)	5	4	25%



EARNINGS GROWTH DRIVEN BY HOTELS

HK\$ MILLION		2018			2017		
	GROUP'S SUBSIDIARIES	ASSOCIATES AND JV (2)	COMBINED TOTAL	GROUP'S SUBSIDIARIES	ASSOCIATES AND JV (2)	COMBINED TOTAL	
Revenue							
Hotels	2,158	268	2,426	1,926	251	2,177	11%
Commercial Properties	473	-	· 473	466	-	466	2%
Clubs and Services	219	_	· 219	204	-	204	7%
	2,850	268	3,118	2,596	251	2,847	10%
EBITDA (1)							
Hotels	378	56	434	292	69	361	20%
Commercial Properties	278	_	· 278	261	_	261	7%
Clubs and Services	8	-	. 8	8	_	8	-
	664	56	720	561	69	630	14%
EBITDA Margin							
Hotels	18%	21%	18%	15%	27%	17%	1рр
Commercial Properties	59%	_	· 59%	56%	_	56%	Зрр
Clubs and Services	4%	-	- 4%	4%	_	4%	-
Overall EBITDA Margin	23%	21%	23%	22%	27%	22%	1рр

(1) Table includes management fees(2) Effective share



CAPITAL EXPENDITURE SHIFTING TO NEW PROJECTS

HK\$ MILLION	2018	2017
EBITDA	664	561
NET CHANGE IN WORKING CAPITAL AND TAX PAYMENTS	(18)	(98)
NET CASH GENERATED FROM OPERATING ACTIVITIES	646	463
CAPITAL EXPENDITURE ON EXISTING ASSETS	(200)	(323)
NET CASH INFLOW AFTER NORMAL CAPEX	446	140
DIVIDENDS AND NET FINANCING CHARGES	(95)	(128)
CAPITAL EXPENDITURE ON NEW PROJECTS	(678)	(347)
NET CASH INFLOW/(OUTFLOW) FOR THE PERIOD	(327)	(335)



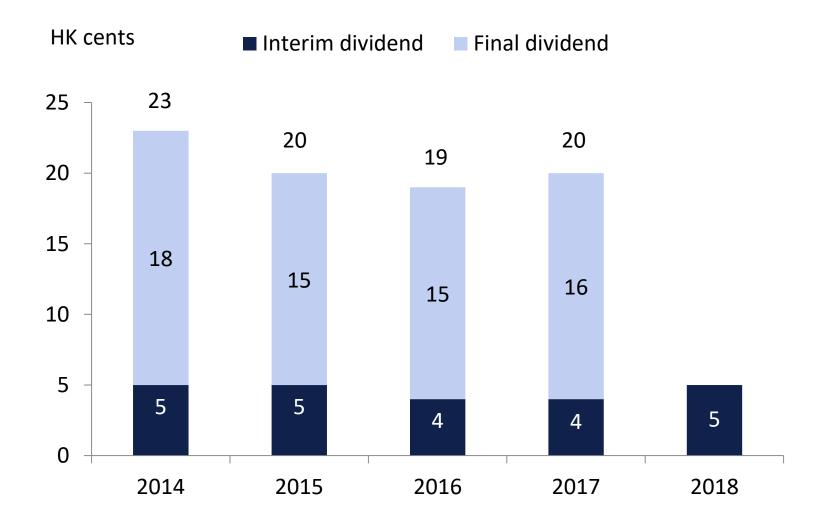
OUR BALANCE SHEET REMAINS STRONG

HK\$ MILLION	2018	2017
GROSS BORROWINGS	6,616	7,443
NET BORROWINGS	5,835	5,521
NET DEBT TO TOTAL ASSETS	12%	11%
WEIGHTED AVERAGE GROSS INTEREST RATE	2.4%	2.2%
NET INTEREST COVER (TIMES)	13.0 x	4.8x
CASH INTEREST COVER (TIMES)	10.9X	9.7X





DIVIDEND PER SHARE IN LINE WITH EARNINGS GROWTH



THE PENINSULA HOTELS



THE PENINSULA HONG KONG



THE PENINSULA SHANGHAI



THE PENINSULA BEIJING



THE PENINSULA TOKYO



THE PENINSULA MANILA



THE PENINSULA BANGKOK



THE PENINSULA NEW YORK



THE PENINSULA BEVERLY HILLS



THE PENINSULA CHICAGO



THE PENINSULA PARIS






HONG KONG



THE PENINSULA shanghai 上海半岛酒店



THE PENINSULA BEIJING 王府半岛酒店



ТОКҮО



BANGKOK



MANILA



TH	E	P	E	N	11	13	SU	LA
	N	E	W	Y	0	R	K	



СНІСАGО

Z Bar





THE	PE	N	IN	SU	LA
ΒE	VER	LY	ΗΙ	LLS	



PARIS


COMMERCIAL PROPERTIES DIVISION



THE REPULSE BAY COMPLEX, HONG KONG



THE PEAK TOWER, HONG KONG



ST. JOHN'S BUILDING, HONG KONG



THE LANDMARK, VIETNAM




21 AVENUE KLEBER, PARIS











St John's Building





21 AVENUE KLEBER

angit.

111 1111

+++++++

11111 111

++++++

III III.

12222 2221

CLUBS AND SERVICES DIVISION





THE PEAK TRAM

THAI COUNTRY CLUB



QUAIL LODGE & GOLF CLUB, CARMEL







PENINSULA MERCHANDISING

TAI PAN LAUNDRY













NEW HOTEL PROJECTS





LONDON Rectangular Snip



Y A N G O N



I S T A N B U L

